

## 2022 – 2023 BUDGET PREVIEW March 2, 2022



PROJECTED REVENUES
REVENUE COMPONENTS
TAX LEVY
STATE AID
ENROLLMENT
ADDITIONAL COMMENTS

# PROJECTED REVENUES

## 2022-23 PROJECTED REVENUES \$70,030,000

Increase of \$16,400 0.02%

2021-22 Revenues \$70,013,600

Revenues

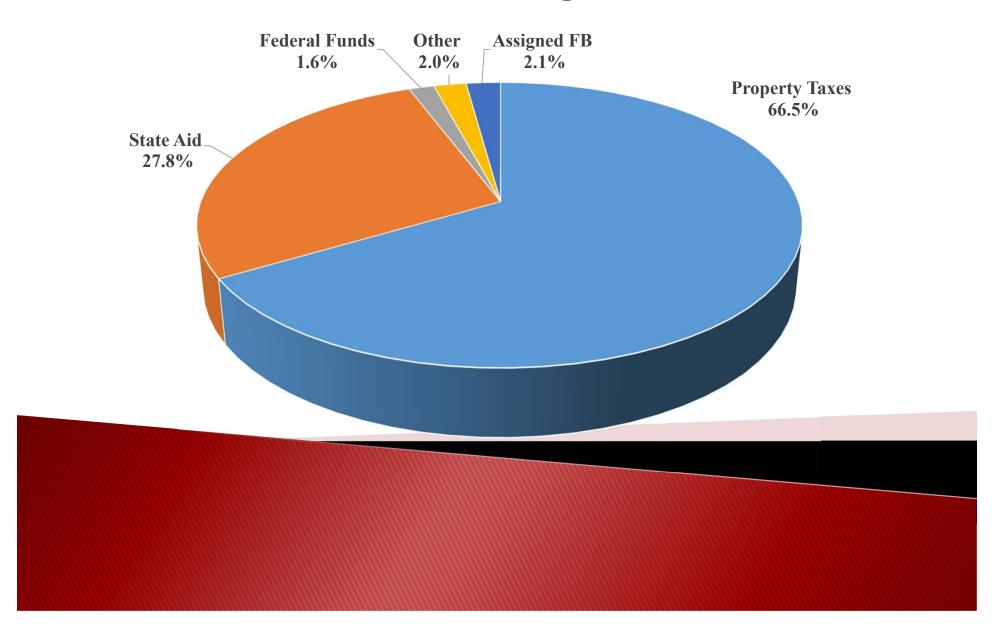
### REVENUE COMPONENTS

**>>** 

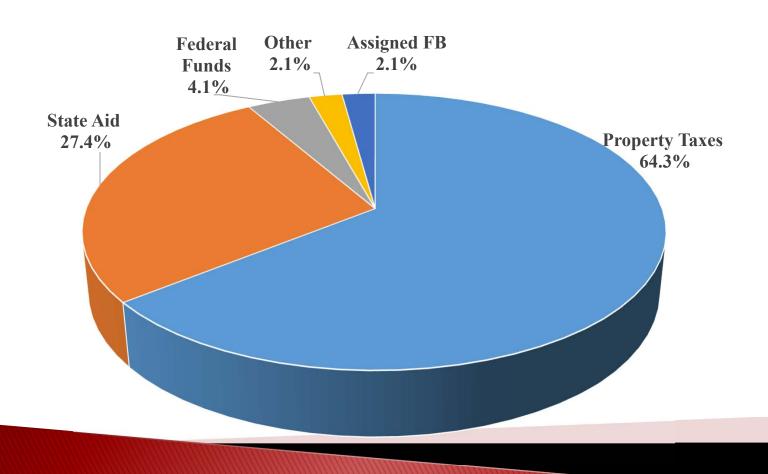
TAX LEVY

STATE AID

## New Paltz CSD Revenue Sources 2022-23 Budget

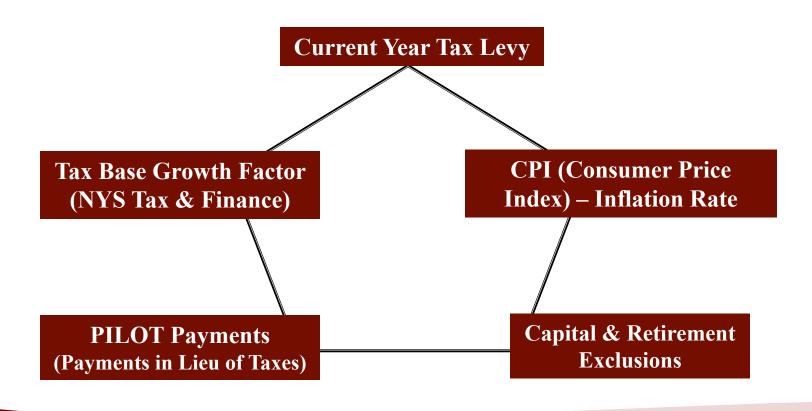


## New Paltz CSD Revenue Sources 2021-22 Budget

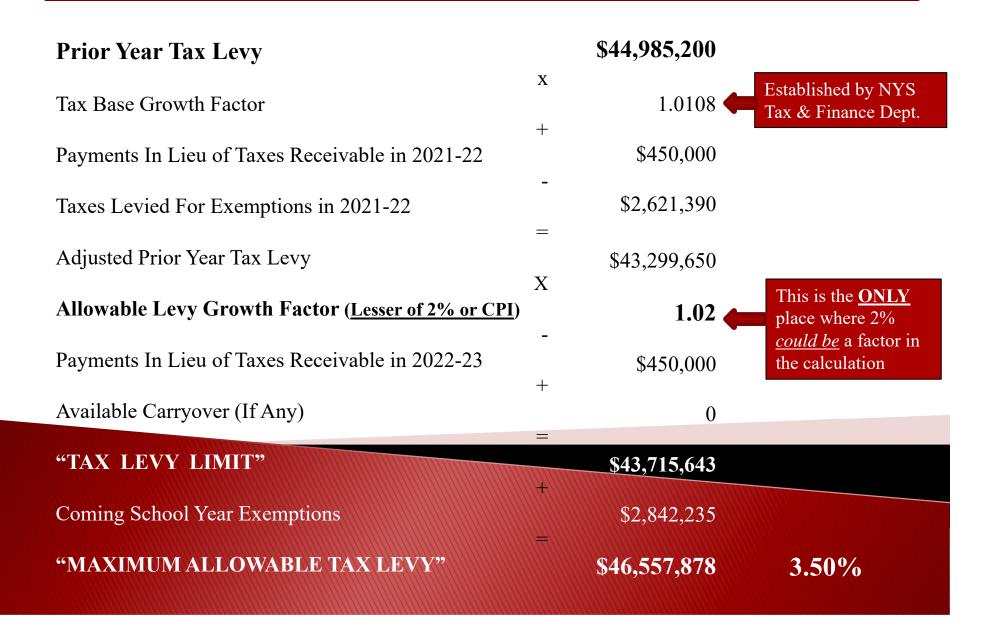


Revenues

#### Tax Cap Calculation: 5 Key Factors



#### Tax Levy Limit: Maximum Allowable Levy



#### 2022-23 Tax Levy: Tax Base Growth Factor

Assumes All Other Factors Are Unchanged

Prior Year Tax Levy	\$44,985,200	
Tax Base Growth Factor	x 1.0044	Established by NYS Tax & Finance Dept.
Payments In Lieu of Taxes Receivable in 2021-22	\$450,000	2.5x higher than 2021
Taxes Levied For Exemptions in 2021-22	\$2,621,390 =	
Adjusted Prior Year Tax Levy	\$43,011,745	
Allowable Levy Growth Factor ( <u>Lesser of 2% or CPI</u> )	X 1.02	
Payments In Lieu of Taxes Receivable in 2022-23	\$450,000 +	
Available Carryover (If Any)	0	
"TAX LEVY LIMIT"	\$43,421,980	
Coming School Year Exemptions	\$2,842,235	
"MAXIMUM ALLOWABLE TAX LEVY"	\$46,264,215	2.84%

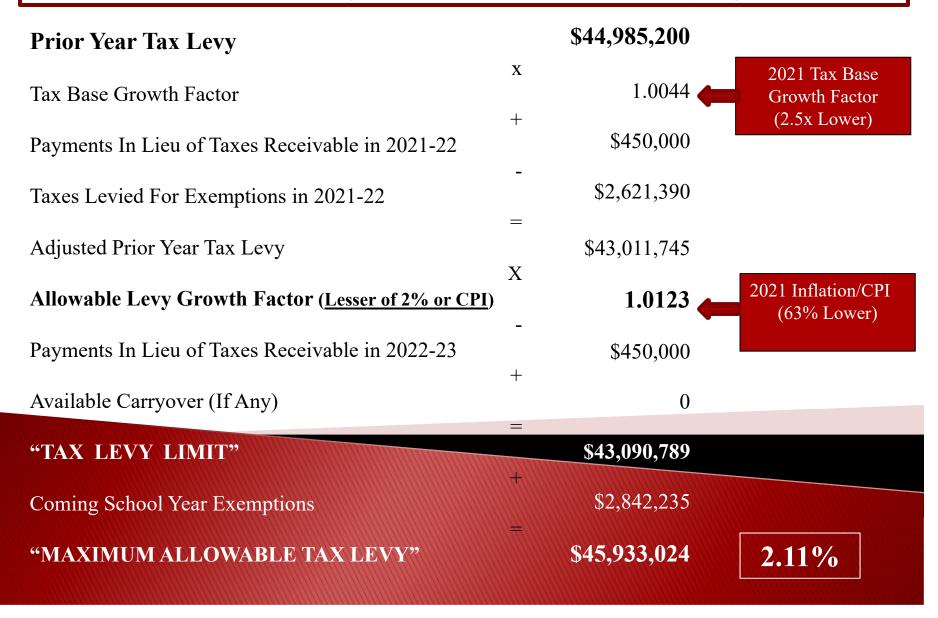
#### 2022-23 Tax Levy: Inflation (CPI)

Assumes All Other Factors Are Unchanged

Prior Year Tax Levy	\$44,985,200	
Tax Base Growth Factor	x 1.0108	
Payments In Lieu of Taxes Receivable in 2021-22	+ \$450,000	
Taxes Levied For Exemptions in 2021-22	\$2,621,390	
Adjusted Prior Year Tax Levy	= \$43,299,650	
Allowable Levy Growth Factor (Lesser of 2% or CPI)	X 1.0123	2021 Inflation/CPI (63% Increase)
Payments In Lieu of Taxes Receivable in 2022-23	\$450,000	
Available Carryover (If Any)	+ 0	
"TAX LEVY LIMIT"	\$43,382,236	
Coming School Year Exemptions	\$2,842,235	
"MAXIMUM ALLOWABLE TAX LEVY"	<b>\$46,224,471</b>	2.75%

#### 2022-23 Tax Levy: No Changes

Assumes Tax Base & Inflation Factors Are Unchanged from 2021



## Tax Levy Change

**▶** -1.23%

**▶** -\$559,170

**\$44,985,200** 

**▶** 3.50%

**\$1,572,600** 

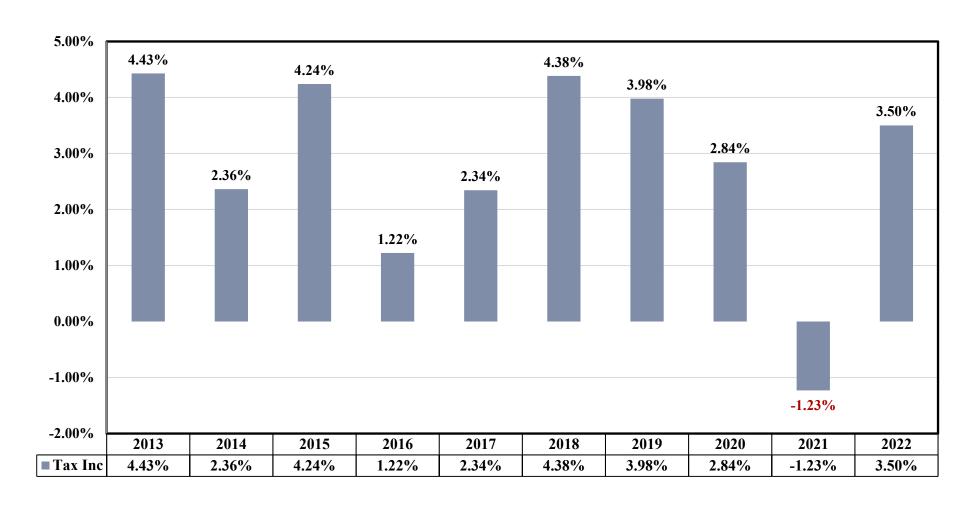
\$46,557,800

2021-2022

2022-2023

#### **New Paltz CSD Tax Levy Trend**

#### 2013 - 2022 Maximum



#### STATE AID GROWTH

The Governor's proposed budget for 2022-23 Foundation Aid has an increase of \$786K, which was offset by a decrease in expense-based aid categories.

The preliminary increase in State Aid for 2022-23 is \$279,000.

#### **ENROLLMENT**



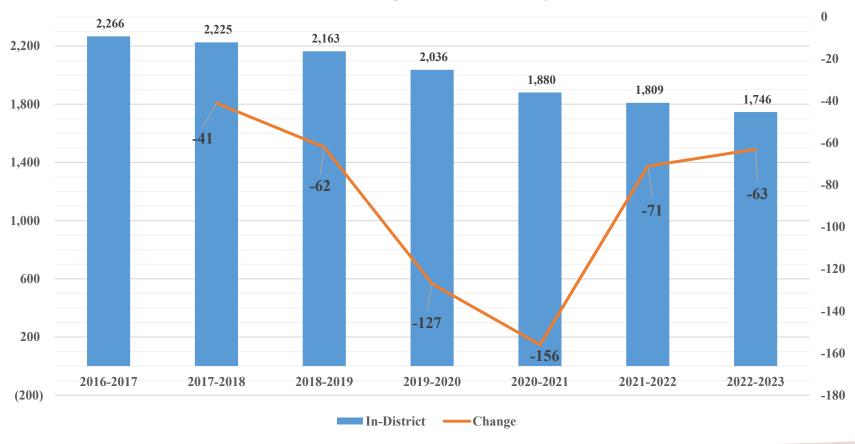
ENROLLMENT SUMMARY

NPCSD ENROLLMENT TREND

#### **NPCSD ENROLLMENT SUMMARY:**

	CURRENT	PROJECTED
DUZINE	336	305
LENAPE	358	361
MIDDLE SCHOOL	447	417
HIGH SCHOOL	668	663
TOTAL	1,809	1,746

## NPCSD Enrollment: 2016-17 through 2022-23 Projected



### **BUDGET CONSIDERATIONS**

(Not a complete listing)

- Student Social-Emotional Needs
- Continued Focus on Academic Supports
- Special Education Needs
- Health & Safety Needs
- Capital Needs
- Declining Enrollment Trends
- Positioning the District for the Future

